

How to grow onions



Preparing the ground

Preparing the ground Before planting your onions make sure the ground is well prepared and raked.



Sowing






Using your guide line draw a line from one end of the plot to the other.




Use a ruler to measure the distance between the onion bulbs.




Onion bulbs should be placed 4 inches apart.




Onions should be placed out like this.



Use a stick to create a small hole in the soil.



Put your onion bulb in the hole you have created.



Cover with soil.



Now water the onion bulbs.



Water the onions when the soil is dry.

Your onions are ready when the stems turn yellow and topple.